Deck Plans • CARNIVAL RADIANCE

ACCOMMODATIONS SYMBOL LEGEND

▲ Twin Bed and Single Sofa Bed

EL EL

EL

1370: 1374• 1378• 1382• 1386

- ★ 2 Twin Beds (convert to King) and Single Sofa Bed
- 2 Twin Beds (convert to King) and 1 Upper Pullman
- 2 Twin Beds (convert to King) and 2 Upper Pullmans
- 2 Twin Beds (convert to King), Single Sofa Bed and 1 Upper Pullman t 2 Twin Beds (convert to King) and Double Sofa Bed
 - U Unisex Wheelchair Accessible Restroom

Convertible Bunk

Connecting staterooms (ideal for families and groups of friends) ★ Twin beds do not convert to a King Bed.

• Stateroom with 2 Porthole Windows

2 Twin Beds (convert to King), Double Sofa Bed and 1 Lower Pullman

2 Twin Beds (convert to King), Single Sofa Bed with

- 4A 4B 4C 4D 4E 4F 4G 4S Interior staterooms: Beds do not convert to King when both Upper Pullmans in use.
- Staterooms with obstructed views: 2428, 2429.
- 8P Cloud 9 Spa Balconies with obstructed views: 1001,1002.
- All accommodations are non-smoking.

EL EL

Y ON TOPY

EL EL

Bo[]]o

EL 6675

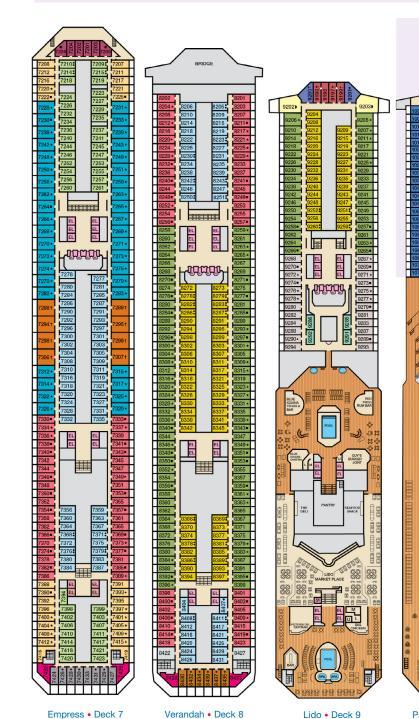
349 5311 5317*

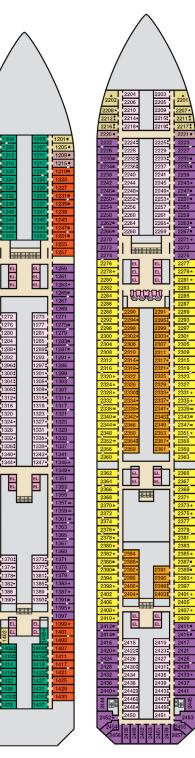
Accessible staterooms are available for guests with disabilities. Please contact Guest Access Services at 1-800-438-6744 ext. 70025 for details, or visit http://www.carnival.com/about-carnival/special-needs.aspx.

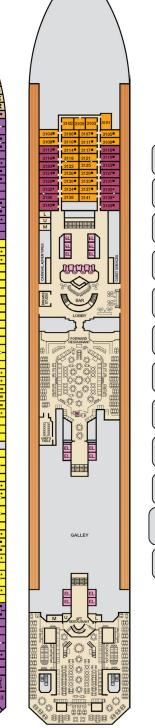
CATEGORIES

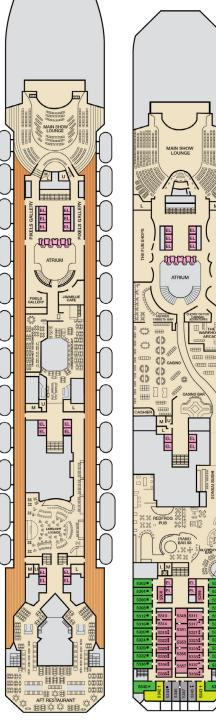















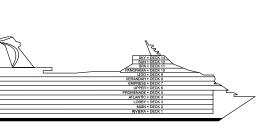


Atlantic • Deck 4

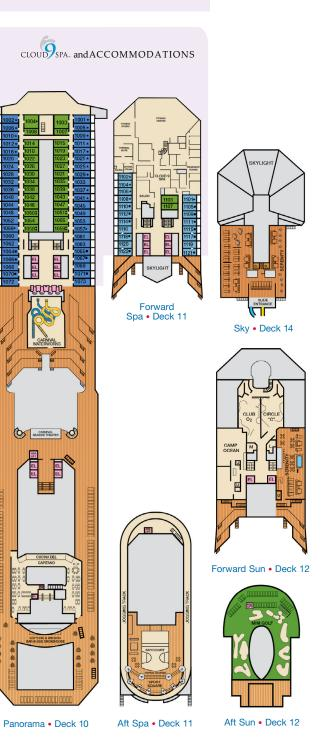
Promenade • Deck 5

Upper • Deck 6

Verandah • Deck 8



Gross Tonnage: 101,509 Length: 893 Feet Beam: 116 Feet Cruising Speed: 21 Knots Guest Capacity: 2,984 (Double Occupancy) Total Staff: 1,108 Registry: The Bahamas



CARNIVAL RADIANC

Deck

Plans